

Recovery of Tourism around the World Tourism resilience in the current geopolitical environment

2023 IN REVIEW: 10 OUT OF 20 BEST PERFORMING DESTINATIONS ARE EUROPEAN

International arrivals in 2023; vs 2019



Ranking 2023	Destination	2023 vs 2019	Ranking 2023	Destination	2023 vs 2019
1	Dominican Republic	+14%	11	India	-11%
2	Colombia	+5%	12	Spain	-11%
3	Mexico	+5%	13	Ireland	-15%
4	Greece	+3%	14	France	-16%
5	Saudi Arabia	=0%	15	Canada	-18%
6	Portugal	-1%	16	Switzerland	-18%
7	Argentina	-3%	17	United Kingdom	-19%
8	United Arab Emirates	-7%	18	Italy	-19%
9	Turkiye	-9%	19	Brazil	-21%
10	Egypt	-10%	20	Netherlands	-26%
_	1	1			

Asia Pacific

Middle East & Africa



7TH SUMMIT OF TRAVEL AGENCIES ASSOCIATIONS

Americas

8 - 10 November 2023

© ForwardKeys, 2023. All Rights Reserved.

OUTBOUND MARKETS SHOW UNEVEN RECOVERY: USA LEADS, EUROPE ADAPTS, APAC STRUGGLES

International arrivals in 2023; vs 2019



Origin	Share 2019	Share 2023	Growth vs 2019
Europe	45%	47% 🕥	-9% ↓
Asia Pacific	28%	21% 🔱	-33% ♦
Americas	17%	19% 🕥	-1% ♦
Africa + Middle East	10%	12% 🕥	+5% 🕥

in V f • Check out the latest analysis at www.forwardkeys.com | #ForwardKeys



7TH SUMMIT OF TRAVEL AGENCIES ASSOCIATIONS









in V f Check out the latest analysis at www.forwardkeys.com | #ForwardKeys

© ForwardKeys, 2023. All Rights Reserved.

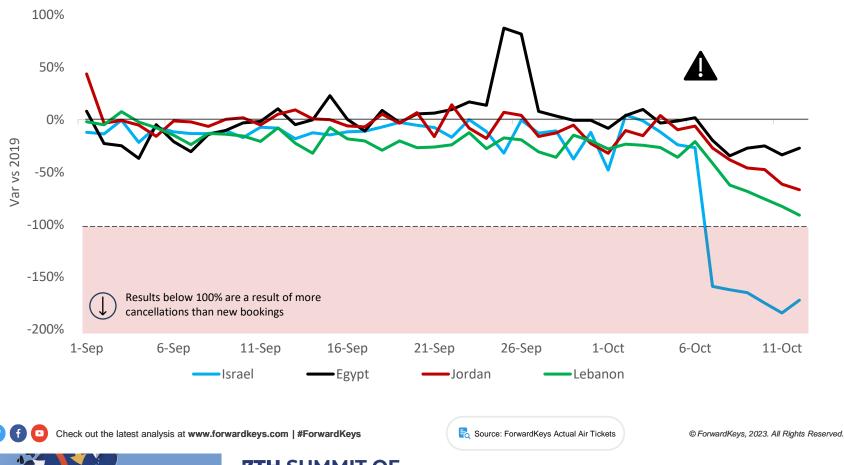


7TH SUMMIT OF TRAVEL AGENCIES ASSOCIATIONS

SHARP DECLINE IN NEW BOOKINGS POST ISRAEL-HAMAS CONFLICT

Tickets issued between Sept and Oct for all future travel to Israel and neighboring countries; vs 2019







7TH SUMMIT OF TRAVEL AGENCIES ASSOCIATIONS









in V f Check out the latest analysis at www.forwardkeys.com | #ForwardKeys



7TH SUMMIT OF TRAVEL AGENCIES ASSOCIATIONS

8 - 10 November 2023

© ForwardKeys, 2023. All Rights Reserved.



Southern Europe lost 3% market share of August flight searches vs. Northern Europe

in 💟 🚹 🖸

Check out the latest analysis at www.forwardkeys.com | #ForwardKeys

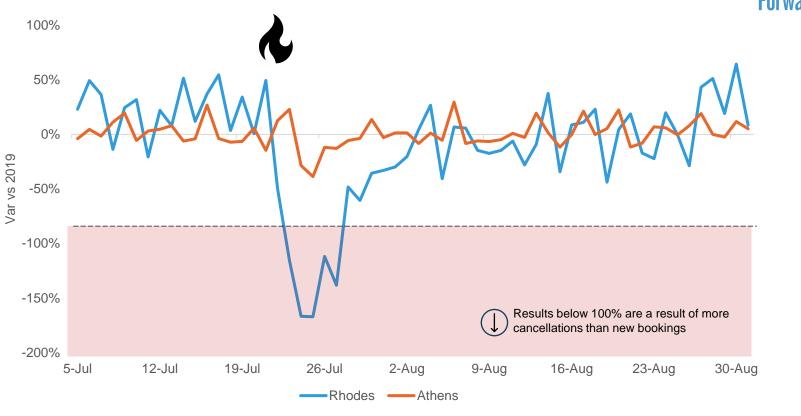


7TH SUMMIT OF TRAVEL AGENCIES ASSOCIATIONS

TRAVEL INDUSTRY CONTINUES SHOWING GREAT RESILIENCE

Tickets issued between 5 Jul and 31 Aug for all future travel to Greece; var vs 2019











in Check out the latest analysis at www.forwardkeys.com | #ForwardKeys



© ForwardKeys, 2023. All Rights Reserved.

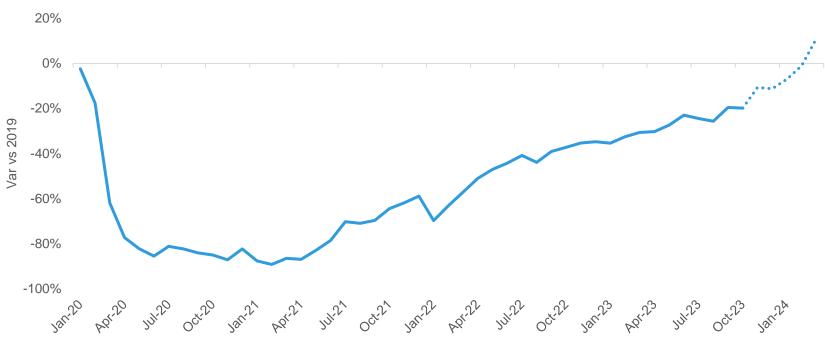


7TH SUMMIT OF TRAVEL AGENCIES ASSOCIATIONS

GLOBAL RECOVERY ACCELERATES TOWARDS YEAR END

International arrivals between Jan 2020 and Mar 2024; vs 2019











in Check out the latest analysis at www.forwardkeys.com | #ForwardKeys



© ForwardKeys, 2023. All Rights Reserved.



7TH SUMMIT OF TRAVEL AGENCIES **ASSOCIATIONS**

GLOBAL RECOVERY ACCELERATES TOWARDS YEAR END

International worldwide arrivals in 2023 and Q1 2024, as of 25 October; vs 2019





Total International Inbound

-25% 2023



The Americas 2023: -14%

Africa & Middle East 2023 : -12%

Asia Pacific 2023 : -42%



European International **Inbound**

-22% 2023











© ForwardKeys, 2023. All Rights Reserved.



7TH SUMMIT OF TRAVEL AGENCIES **ASSOCIATIONS**

INTERNATIONAL TRAVEL BACK TO PRE-PANDEMIC LEVELS IN Q1 2024

International worldwide arrivals in 2023 and Q1 2024, as of 25 October; vs 2019





Total International Inbound

-25% 2023

Q1 2024 (Jan-Mar)

The Americas 2023: -14%

Q1 2024: +8%

Africa & Middle East

2023 : -12%

Q1 2024: +18%

Asia Pacific

Q1 2024: -14%



European International Inbound

-22% 2023

+1%

Q1 2024 (Jan-Mar)



in Check out the latest analysis at www.forwardkeys.com | #ForwardKeys



© ForwardKeys, 2023. All Rights Reserved.



7TH SUMMIT OF TRAVEL AGENCIES **ASSOCIATIONS**



















